Pupil Destinations 2005

Destinations of Year 11 Pupils 2005
West Wales

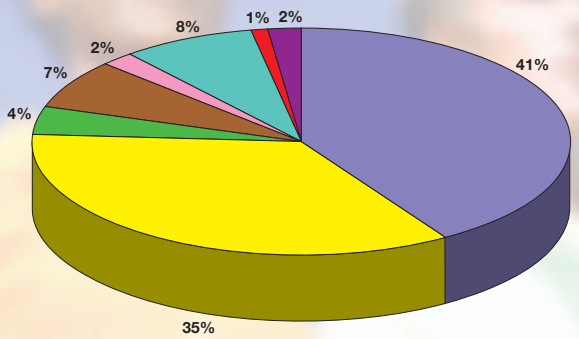

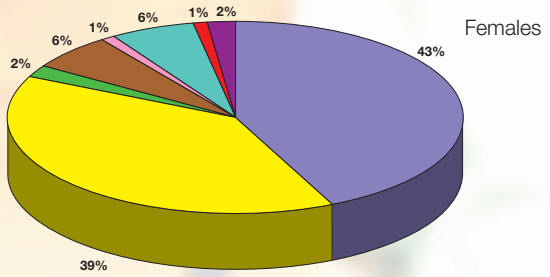

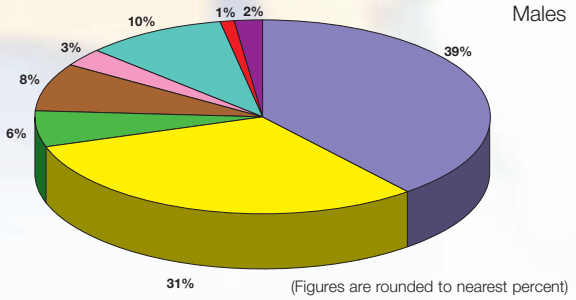

(Figures are rounded to nearest percent)

- Continued Full Time Education - College
- Continued Full Time Education - School
- Employed
- Not in Employment, Education or Training
- Work Based Training Employed
- Work Based Training Non Employed
- No Response
- Moved Away

	Female	Male	Total
Continued Full Time Education - College	1929	1843	3772
Continued Full Time Education - School	1792	1482	3274
Employed	96	265	361
Not in Employment, Education or Training	274	374	648
Work Based Training Employed	31	138	169
Work Based Training Non Employed	276	477	753
No Response to Survey	58	68	126
Moved Away	82	72	154
Totals	**4538**	**4719**	**9257**

- The majority – 76% of statutory school leavers continued in full time education; in 2004 the figure was 75%.
- More young women than young men continue to choose to stay in full time education - 82% of females compared to 70% of males.
- 41% of school leavers continued their education at college compared to 35% who continued at school.
- 10% of school leavers entered work based training. More young men than young women chose this option - 13% of males and 7% of females.
- 4% of school leavers found employment outside the work based training scheme. This is slightly less than last year.
- 7% are known not to be in employment, education or training, compared to 8% in 2004.
- The no response rate was only 1%, which is lower than 2004.

Gyrfa Cymru
Careers Wales

Cyrchfannau Disgyblion 2005

Cyrchfannau Disgyblion Blwyddyn 11, 2005

Gorllewin Cymru

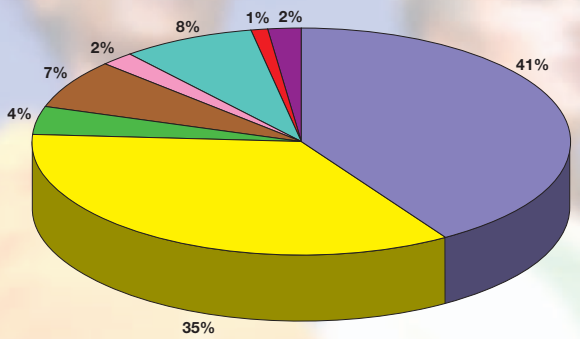

- Addysg Barhaus Amser Llawn - Coleg
- Addysg Barhaus Amser Llawn - Ysgol
- Cyflogedig
- Ddim mewn Gwaith, Addysg na Hyfforddiant
- Cyflogedig mewn Hyfforddiant Seiliedig ar Waith
- Hyfforddiant Seiliedig ar Waith ond Heb Gyflog
- Dim Ymateb i'r Arolwg
- Wedi Symud i Ffwrdd

Merched

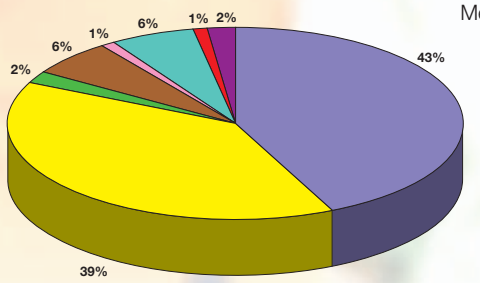

Bechgyn

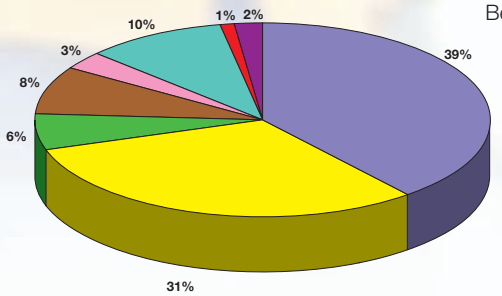

(Ffigurau wedi eu talgrynnu i'r ganran agosaf)

	Merched	Bechgyn	Cyfanswm
Addysg Barhaus Amser Llawn - Coleg	1929	1843	3772
Addysg Barhaus Amser Llawn - Ysgol	1792	1482	3274
Cyflogedig	96	265	361
Ddim mewn Gwaith, Addysg na Hyfforddiant	274	374	648
Cyflogedig mewn Hyfforddiant Seiliedig ar Waith	31	138	169
Hyfforddiant Seiliedig ar Waith ond Heb Gyflog	276	477	753
Dim Ymateb i'r Arolwg	58	68	126
Wedi Symud i Ffwrdd	82	72	154
Cyfansymiau	**4538**	**4719**	**9257**

- Y mwyafrif – arhosodd 76% o ddisgyblion o oed ymadael statudol i barhau addysg llawn amser; yn 2004 y ffigur oedd 75%.
- Mae mwy o ferched na bechgyn ifanc yn dewis aros mewn addysg amser llawn o hyd - 82% o ferched o'i gymharu â 70% o fechgyn.
- Parhaodd 41% o ymadawyr ysgol eu haddysg mewn colegau o'i gymharu â 35% a barhaodd yn yr ysgol.
- Aeth 10% o ymadawyr ysgol am hyfforddiant seiliedig ar waith. Dewiswyd yr opsiwn hwn gan fwy o fechgyn nag o ferched - 13% of o fechgyn a 7% o ferched.
- Cafodd 4% o ymadawyr waith y tu allan i'r cynllun hyfforddiant seiliedig ar waith. Mae hyn i lawr ychydig ar y llynedd.
- Gwyddys nad yw 7% mewn gwaith cyflogedig, addysg na hyfforddiant, o'i gymharu ag 8% yn 2004.
- Dim ond 1% fethodd ymateb, sydd i lawr ar 2004.

Gyrfa Cymru
Careers Wales

Year 11 pupil cohort characteristics in West Wales 2005

Annual number of Year 11 Pupils West Wales 1995 to 2005

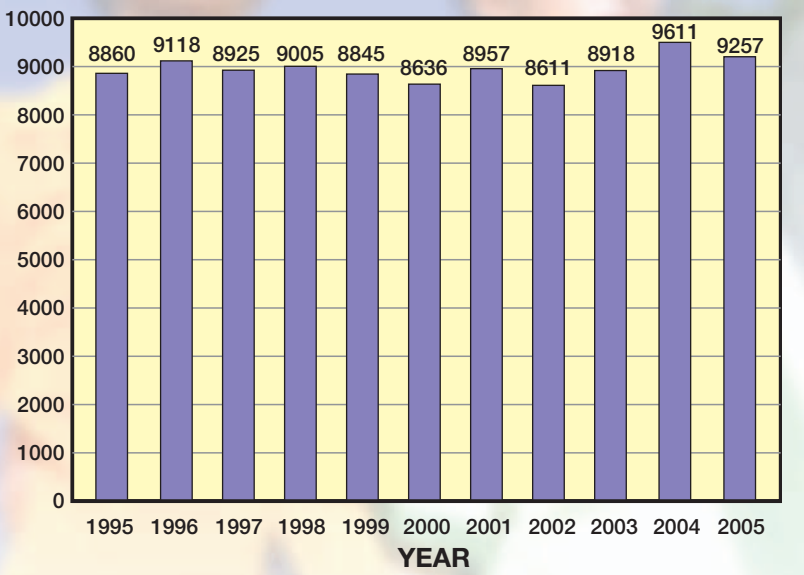

Careers Wales West has the largest Year 11 cohort in Wales. Nearly one quarter of all pupils leaving Year 11 in Wales live in South West Wales. 9257 pupils reached statutory leaving age in 2005.

Ethnic Breakdown of Year 11 Pupils in West Wales 2005

Classification	Continuing in full-time education (schools & colleges)	Work based training non employed	Work based training employed	Employment	Not in full-time education, training or employment	Unknown	Moved away	Total
White	6677	723	167	338	600	110	111	**8726**
Black – African	18	1	0	0	0	0	3	**22**
Black – Caribbean	5	1	0	0	1	0	3	**10**
Indian	11	0	0	0	0	0	1	**12**
Pakistani	14	1	0	0	0	0	0	**15**
Bangladeshi	23	2	0	1	4	1	1	**32**
Chinese	13	1	0	0	1	0	2	**17**
Any other group	93	3	0	3	7	2	6	**114**
No information on ethnicity	192	21	2	19	35	13	27	**309**
TOTAL	**7046**	**753**	**169**	**361**	**648**	**126**	**154**	**9257**

Young people from ethnic minority groups formed a relatively small proportion of the Year 11 cohort in West Wales in 2005. This reflects the small number of people from ethnic minorities in the total population of this area. This varies from less than one percent in Pembrokeshire and Carmarthenshire to just over two percent in Swansea.

Cyrchfannau Disgyblion 2005

Nodweddion carfan disgyblion Blwyddyn 11 yng Ngorllewin Cymru 2005

Nifer flynyddol Disgyblion Blwyddyn 11 Gorllewin Cymru 1995 i 2005

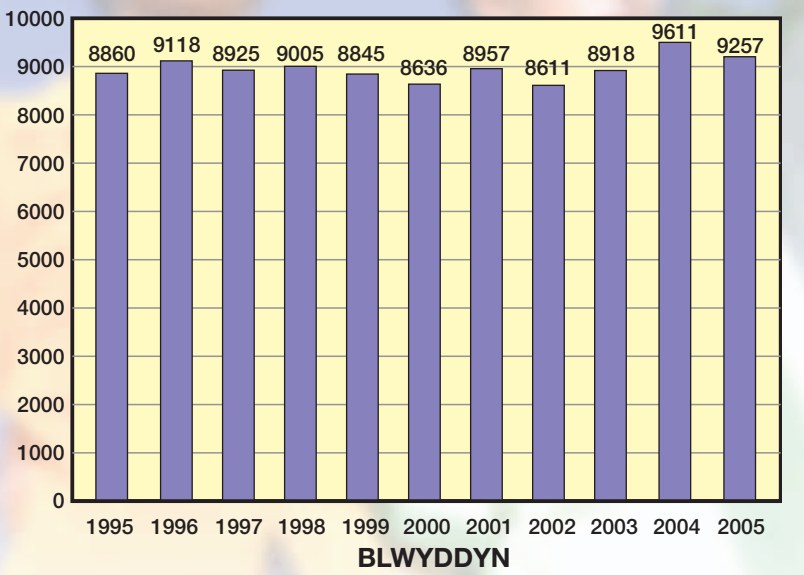

Gan Gyrfa Gorllewin Cymru mae'r garfan fwyaf o ddisgyblion Blwyddyn 11 yng Nghymru. Mae bron chwarter yr holl ddisgyblion yng Nghymru sy'n gadael ym Mlwyddyn 11yn byw yn Ne Orllewin Cymru. Cyrhaeddodd 9257 o ddisgyblion oed statudol ymadael yn 2005.

Dadansoddiad Ethnig o Ddisgyblion Blwyddyn 11 yng Ngorllewin Cymru 2005

Dosbarthiad	Parhau mewn addysg amser llawn (ysgolion a cholegau)	Hyfforddiant Seiliedig ar Waith ond Heb Gyflog	Cyflogedig mewn Hyfforddiant Seiliedig ar Waith	Cyflogedig	Ddim mewn Gwaith, Addysg na Hyfforddiant	Dim Gwybodaeth	Wedi Symud i Ffwrdd	Cyfanswm
Gwyn	6677	723	167	338	600	110	111	8726
Du – Affricanaidd	18	1	0	0	0	0	3	22
Du – Caribïaidd	5	1	0	0	1	0	3	10
Indiaidd	11	0	0	0	0	0	1	12
Pacistanaidd	14	1	0	0	0	0	0	15
Bangladeshaidd	23	2	0	1	4	1	1	32
Tsieneiaidd	13	1	0	0	1	0	2	17
Unrhyw grŵp arall	93	3	0	3	7	2	6	114
Dim gwybodaeth am ethnigrwydd	192	21	2	19	35	13	27	309
CYFANSWM	7046	753	169	361	648	126	154	9257

Roedd canran fechan o bobl ifanc yn dod o grwpiau lleiafrifol ethnig yng ngharfan disgyblion Blwyddyn 11 Gorllewin Cymru 2005. Mae hyn yn adlewyrchiad o'r nifer fechan o bobl sydd o leiafrifoedd ethnig ymhlith poblogaeth yr ardal hon. Mae hyn yn amrywio o lai nag un y cant yn Sir Benfro a Sir Gaerfyrddin i ychydig dros ddau y cant yn Abertawe.

Gyrfa Cymru
Careers Wales

Destinations of Year 11 Pupils 2005
Carmarthenshire

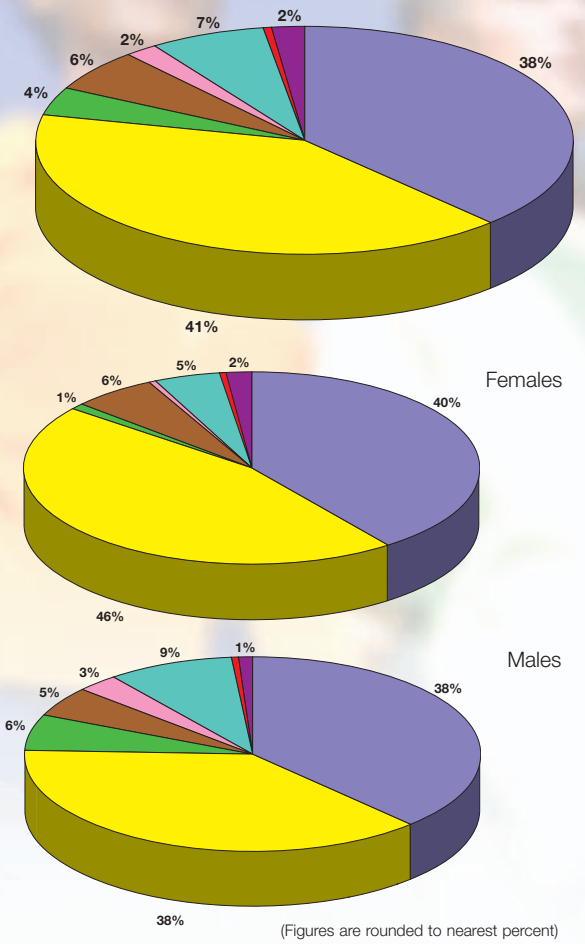

(Figures are rounded to nearest percent)

- Continued Full Time Education - College
- Continued Full Time Education - School
- Employed
- Not in Employment, Education or Training
- Work Based Training Employed
- Work Based Training Non Employed
- No Response
- Moved Away

	Female	Male	Total
Continued Full Time Education - College	437	397	834
Continued Full Time Education - School	503	401	904
Employed	13	68	81
Not in Employment, Education or Training	66	59	125
Work Based Training Employed	3	37	40
Work Based Training Non Employed	55	97	152
No Response to Survey	1	1	2
Moved Away	25	14	39
Totals	**1103**	**1074**	**2177**

- In Carmarthenshire, 79% of all pupils chose to continue with full-time education, an increase of 2% on last year. The split between college provision and school provision remains fairly even with 38% staying at school and 41% going to college.
- 86% of young women stayed in education compared to 76% of young men. 46% of young women stayed at school compared to 38% of young men.
- 9% of school leavers entered work based training, an increase of 1% on last year.
- 12% of young men chose training compared to 6% of young women. This compares with figures of 10% and 6% for last year.
- 4% of young people entered employment, compared to 5% last year.
- 6% of young people were not in employment, education or training compared to a figure of 5% for 2004.

Gyrfa Cymru
Careers Wales

Cyrchfannau Disgyblion Blwyddyn 11, 2005

Sir Gâr

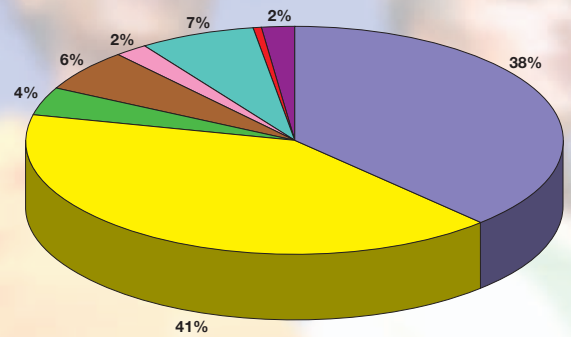

Merched

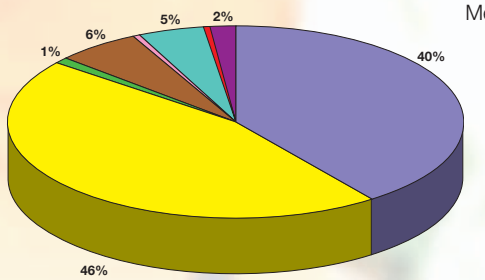

Bechgyn

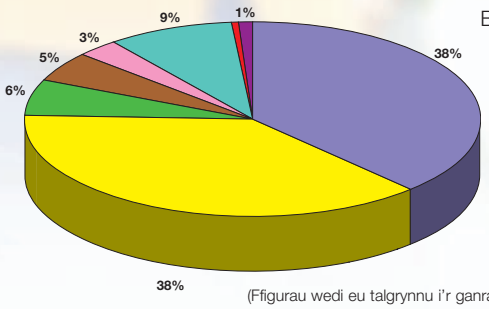

(Ffigurau wedi eu talgrynnu i'r ganran agosaf)

- Addysg Barhaus Amser Llawn - Coleg
- Addysg Barhaus Amser Llawn - Ysgol
- Cyflogedig
- Ddim mewn Gwaith, Addysg na Hyfforddiant
- Cyflogedig mewn Hyfforddiant Seiliedig ar Waith
- Hyfforddiant Seiliedig ar Waith ond Heb Gyflog
- Dim Ymateb i'r Arolwg
- Wedi Symud i Ffwrdd

	Merched	Bechgyn	Cyfanswm
Addysg Barhaus Amser Llawn - Coleg	437	397	834
Addysg Barhaus Amser Llawn - Ysgol	503	401	904
Cyflogedig	13	68	81
Ddim mewn Gwaith, Addysg na Hyfforddiant	66	59	125
Cyflogedig mewn Hyfforddiant Seiliedig ar Waith	3	37	40
Hyfforddiant Seiliedig ar Waith ond Heb Gyflog	55	97	152
Dim Ymateb i'r Arolwg	1	1	2
Wedi Symud i Ffwrdd	25	14	39
Cyfansymiau	**1103**	**1074**	**2177**

- Yn Sir Gaerfyrddin dewisodd 79% o'r holl ddisgyblion aros mewn addysg amser llawn, cynnydd o 2% ar y llynedd. Mae'r hollt rhwng darpariaeth coleg a darpariaeth ysgol yn aros yn gymharol gyfartal â 38% yn aros yn yr ysgol a 41% yn mynd i goleg.
- Arhosodd 86% o ferched ifanc mewn addysg o'i gymharu â 76% o fechgyn ifanc. Arhosodd 46% o ferched ifanc yn yr ysgol o'i gymharu â 38% o fechgyn ifanc.
- Aeth 9% o ymadawyr ysgol am hyfforddiant yn seiliedig ar waith, cynnydd o 1% ar y llynedd.
- Dewisodd 12% o fechgyn ifanc hyfforddiant o'i gymharu â 6% o ferched ifanc. Mae hyn yn cymharu â ffigurau o 10% a 6% am y llynedd.
- Cafodd 4% o bobl ifanc waith cyflogedig, o'i gymharu â 5% y llynedd.
- Nid oedd 6%o bobl ifanc mewn gwaith cyflogedig, addysg na hyfforddiant o'i gymharu â ffigur o 5% ar gyfer 2004.

Pupil Destinations 2005

Destination of Year 11 Pupils 2005
Ceredigion

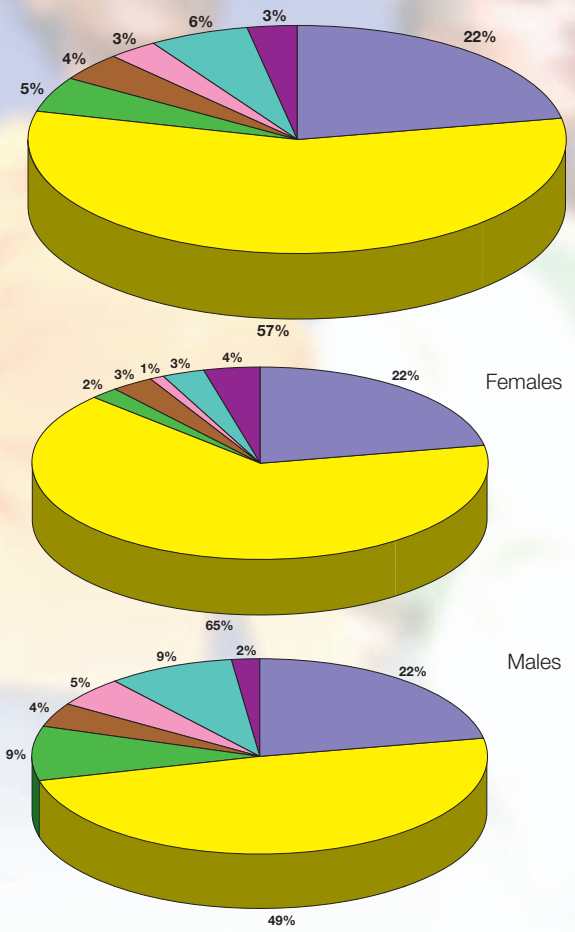

(Figures are rounded to nearest percent)

- Continued Full Time Education - College
- Continued Full Time Education - School
- Employed
- Not in Employment, Education or Training
- Work Based Training Employed
- Work Based Training Non Employed
- No Response
- Moved Away

	Female	Male	Total
Continued Full Time Education - College	94	102	196
Continued Full Time Education - School	279	231	510
Employed	9	40	49
Not in Employment, Education or Training	12	20	32
Work Based Training Employed	4	21	25
Work Based Training Non Employed	13	40	53
No Response to Survey	0	0	0
Moved Away	17	11	28
Totals	**428**	**465**	**893**

- The Year 11 cohort for Ceredigion was 893, the smallest of the five unitary authorities in West Wales.
- 79% of Year 11 pupils in Ceredigion chose to continue with full time education, this is 1% down on last year.
- 88% of young women chose to stay in education, compared to 70% of young men.
- Schools in Ceredigion provide a high proportion of post-16 education. 57% of Year 11 pupils continued their education in sixth forms compared with 22% who chose a college of further education.
- 9% of school leavers entered work based training compared with a figure of 4% for the previous year. As in past years, a higher proportion of young men than young women started training, 14% of males compared to 4% of females.
- 5% of school leavers found employment. Again, more young men than women joined the workforce, 9% of males and 2% of females.
- 3% of school leavers were not in employment, education or training in Ceredigion, which is the lowest rate of all the unitary authority areas in Careers Wales West.

Cyrchfan Disgyblion Blwyddyn 11, 2005
Ceredigion

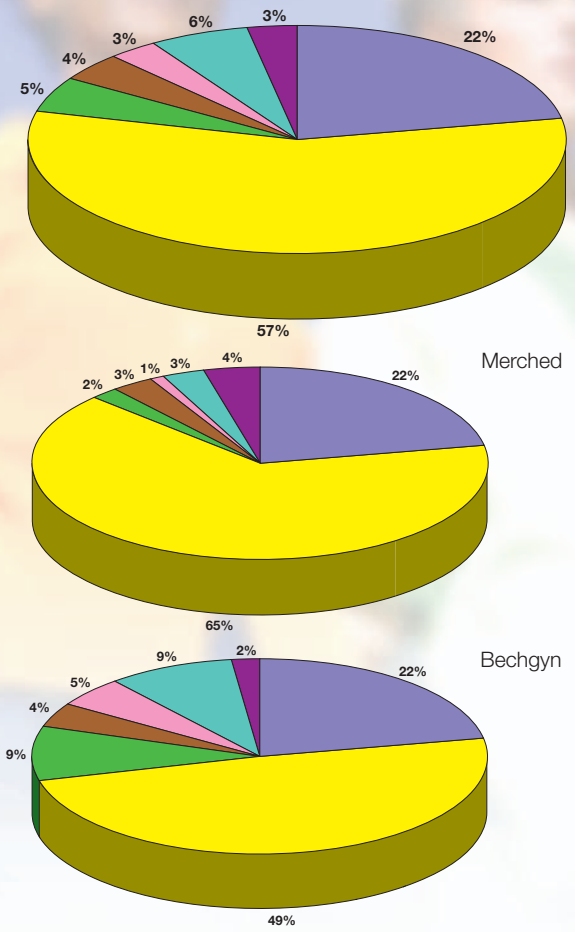

- Addysg Barhaus Amser Llawn - Coleg
- Addysg Barhaus Amser Llawn - Ysgol
- Cyflogedig
- Ddim mewn Gwaith, Addysg na Hyfforddiant
- Cyflogedig mewn Hyfforddiant Seiliedig ar Waith
- Hyfforddiant Seiliedig ar Waith ond Heb Gyflog
- Dim Ymateb i'r Arolwg
- Wedi Symud i Ffwrdd

	Merched	Bechgyn	Cyfanswm
Addysg Barhaus Amser Llawn - Coleg	94	102	196
Addysg Barhaus Amser Llawn - Ysgol	279	231	510
Cyflogedig	9	40	49
Ddim mewn Gwaith, Addysg na Hyfforddiant	12	20	32
Cyflogedig mewn Hyfforddiant Seiliedig ar Waith	4	21	25
Hyfforddiant Seiliedig ar Waith ond Heb Gyflog	13	40	53
Dim Ymateb i'r Arolwg	0	0	0
Wedi Symud i Ffwrdd	17	11	28
Cyfansymiau	**428**	**465**	**893**

(Ffigurau wedi eu talgrynnu i'r ganran agosaf)

- Roedd y garfan Blwyddyn 11 leiaf allan o'r pum awdurdod unedol yng Ngorllewin Cymru yng Ngheredigion, sef 893.
- Dewisodd 79% o ddisgyblion Blwyddyn 11 yng Ngheredigion barhau mewn addysg amser llawn; mae hyn i lawr 1% ar y llynedd.
- Dewisodd 88% o ferched ifanc aros mewn addysg, o'i gymharu â 70% o fechgyn ifanc.
- Mae ysgolion yng Ngheredigion yn cynnig canran uchel o addysg ôl-16. Parhaodd 57% o ddisgyblion Blwyddyn 11 eu haddysg yn y chweched dosbarth o'i gymharu â 22% a ddewisodd goleg addysg bellach.
- Aeth 9% o ymadawyr ysgol am hyfforddiant seiliedig ar waith o'i gymharu â ffigur o 4% am y flwyddyn flaenorol. Yn unol â'r blynyddoedd cynt, dechreuodd canran uwch o fechgyn ifanc nag o ferched ifanc ar hyfforddiant, 14% o fechgyn o'i gymharu â 4% o ferched.
- Cafodd 5% o ymadawyr ysgol waith cyflogedig. Unwaith eto, ymunodd mwy o fechgyn ifanc nag o ferched ifanc yn y gweithlu, 9% o fechgyn a 2% o ferched.
- Nid oedd 3% o ymadawyr ysgol mewn gwaith cyflogedig, addysg na hyfforddiant yng Ngheredigion, sef y raddfa isaf o holl awdurdodau unedol Gyrfa Gorllewin Cymru.

Pupil Destinations 2005

Destinations of Year 11 Pupils 2005

Swansea

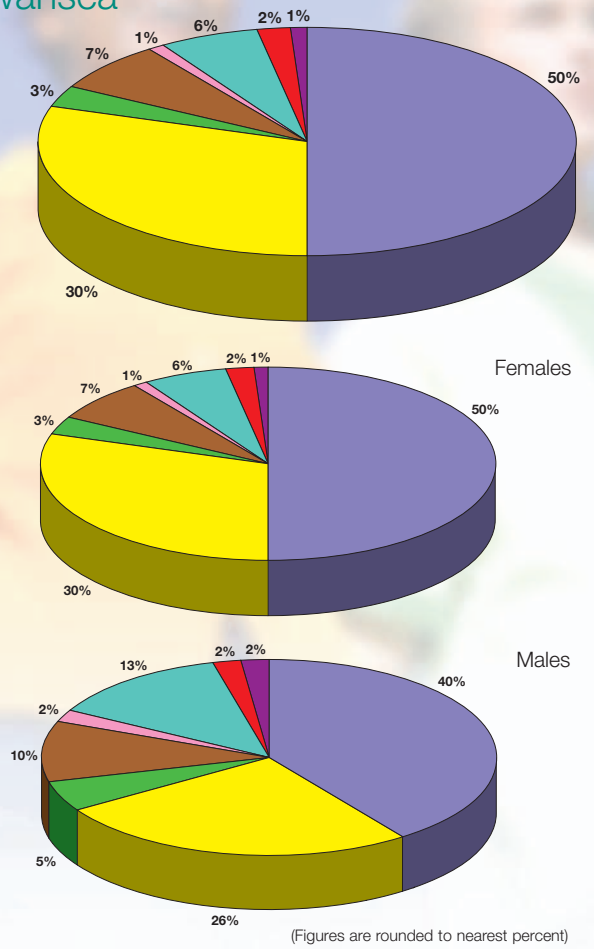

(Figures are rounded to nearest percent)

- Continued Full Time Education - College
- Continued Full Time Education - School
- Employed
- Not in Employment, Education or Training
- Work Based Training Employed
- Work Based Training Non Employed
- No Response
- Moved Away

	Female	Male	Total
Continued Full Time Education - College	718	587	1305
Continued Full Time Education - School	433	380	813
Employed	36	75	111
Not in Employment, Education or Training	97	151	248
Work Based Training Employed	17	29	46
Work Based Training Non Employed	91	191	282
No Response to Survey	30	31	61
Moved Away	16	26	42
Totals	**1438**	**1469**	**2908**

- 73% of year 11 pupils choose to stay in full time education, which is 4% higher than for 2004.
- A higher proportion of young women than young men chose to stay in full time education, 80% of females compared to 66% of males.
- Colleges in Swansea provide a high proportion of post-16 education. 45% of school leavers continued their education in a College of Further Education, while 28% stayed in a school sixth form.
- 12% of pupils entered work based training, 15% of males and 7% of females.
- 4% of school leavers found employment.
- 8% of school leavers were known not to be in education, training or employment. This is a 4% decrease on last year.

Gyrfa Cymru
Careers Wales

Cyrchfannau Disgyblion 2005

Cyrchfannau Disgyblion Blwyddyn 11, 2005

Abertawe

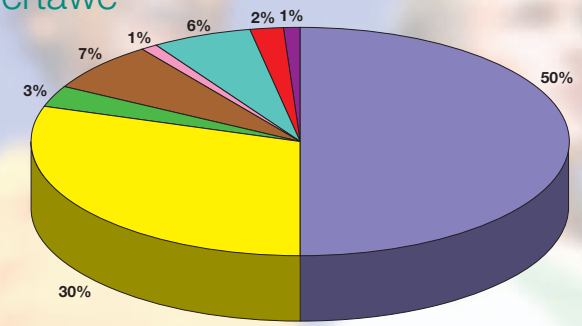

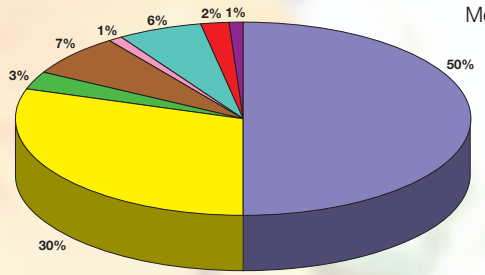

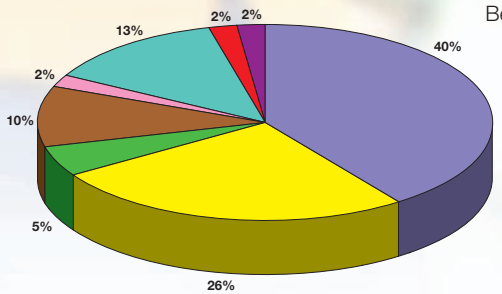

- Addysg Barhaus Amser Llawn - Coleg
- Addysg Barhaus Amser Llawn - Ysgol
- Cyflogedig
- Ddim mewn Gwaith, Addysg na Hyfforddiant
- Cyflogedig mewn Hyfforddiant Seiliedig ar Waith
- Hyfforddiant Seiliedig ar Waith ond Heb Gyflog
- Dim Ymateb i'r Arolwg
- Wedi Symud i Ffwrdd

(Ffigurau wedi eu talgrynnu i'r ganran agosaf)

	Merched	Bechgyn	Cyfanswm
Addysg Barhaus Amser Llawn - Coleg	718	587	1305
Addysg Barhaus Amser Llawn - Ysgol	433	380	813
Cyflogedig	36	75	111
Ddim mewn Gwaith, Addysg na Hyfforddiant	97	151	248
Cyflogedig mewn Hyfforddiant Seiliedig ar Waith	17	29	46
Hyfforddiant Seiliedig ar Waith ond Heb Gyflog	91	191	282
Dim Ymateb i'r Arolwg	30	31	61
Wedi Symud i Ffwrdd	16	26	42
Cyfansymiau	**1438**	**1469**	**2908**

- Dewisodd 73% o ddisgyblion Blwyddyn 11 aros mewn addysg amser llawn, sy'n 4% yn uwch na 2004.
- Dewisodd canran uwch o ferched ifanc nag o fechgyn ifanc aros mewn addysg amser llawn, 80% o ferched o'i gymharu â 66% o fechgyn.
- Mae Colegau yn Abertawe yn cynnig canran uchel o addysg ôl-16. Parhaodd 45% o ymadawyr ysgol eu haddysg mewn Coleg Addysg Bellach, tra arhosodd 28% yn y chweched dosbarth mewn ysgol.
- Aeth 12% o ddisgyblion i mewn am hyfforddiant yn y gweithle, 15% o fechgyn a 7% o ferched.
- Cafodd 4% o ymadawyr ysgol waith cyflogedig.
- Gwyddys nad oedd 8% o ymadawyr ysgol mewn addysg, hyfforddiant na gwaith cyflogedig. Mae hyn i fyny 4% ar y llynedd.

Destinations of Year 11 Pupils 2005
Neath Port Talbot

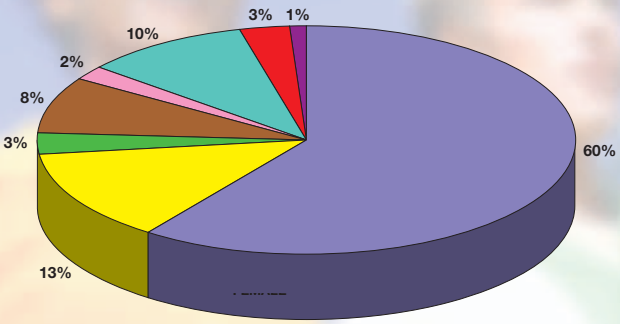

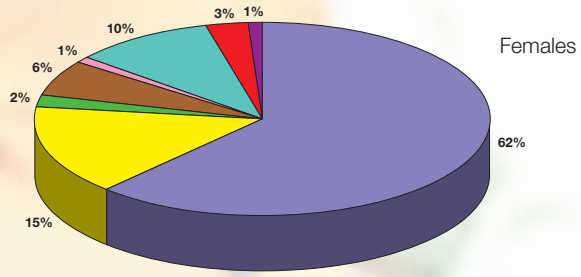

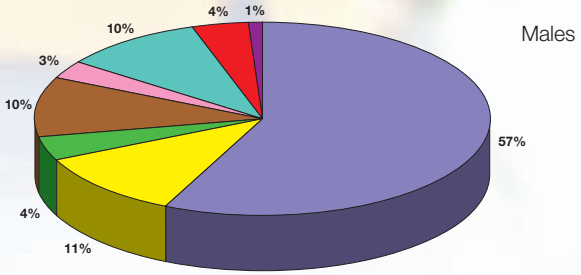

(Figures are rounded to nearest percent)

- Continued Full Time Education - College
- Continued Full Time Education - School
- Employed
- Not in Employment, Education or Training
- Work Based Training Employed
- Work Based Training Non Employed
- No Response
- Moved Away

	Female	Male	Total
Continued Full Time Education - College	528	549	1077
Continued Full Time Education - School	129	104	233
Employed	20	37	57
Not in Employment, Education or Training	52	93	145
Work Based Training Employed	9	24	33
Work Based Training Non Employed	84	93	177
No Response to Survey	23	34	57
Moved Away	9	12	21
Totals	**853**	**947**	**1800**

- 74% of Year 11 pupils in Neath Port Talbot chose to continue their education, up 2% on last year. 68% of young men chose full time education, compared to 76% of young women, which is a significant difference. These figures are the same as last year.
- Colleges in Neath Port Talbot provide a high proportion of post-16 education. 61% of school leavers continued their education in colleges compared to 13% who chose a school sixth form.
- 12% of pupils entered work based training, up 2% on last year. 13% of young men chose this route and 11% of young women entered training.
- 3% of school leavers found employment.
- 6% of young people were known not to be in employment, training or education, which is a decrease on last year.

Gyrfa Cymru
Careers Wales

Cyrchfannau Disgyblion Blwyddyn 11, 2005

Castell-nedd Port Talbot

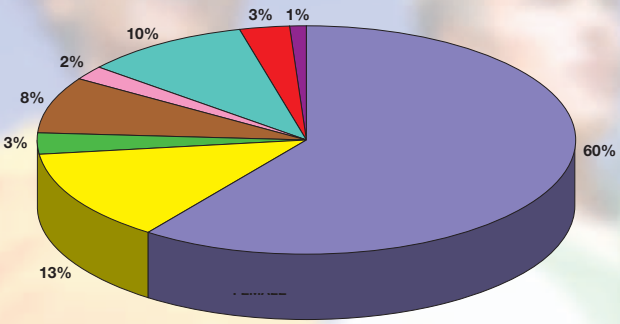

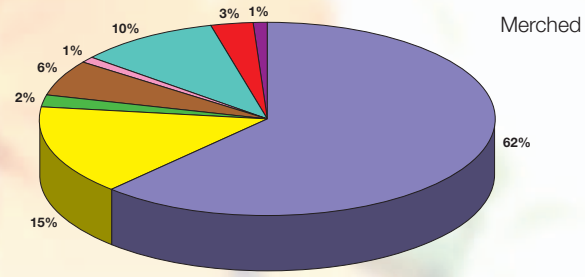

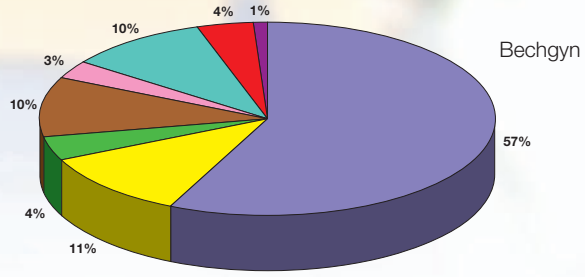

- Addysg Barhaus Amser Llawn - Coleg
- Addysg Barhaus Amser Llawn - Ysgol
- Cyflogedig
- Ddim mewn Gwaith, Addysg na Hyfforddiant
- Cyflogedig mewn Hyfforddiant Seiliedig ar Waith
- Hyfforddiant Seiliedig ar Waith ond Heb Gyflog
- Dim Ymateb i'r Arolwg
- Wedi Symud i Ffwrdd

	Merched	Bechgyn	Cyfanswm
Addysg Barhaus Amser Llawn - Coleg	528	549	1077
Addysg Barhaus Amser Llawn - Ysgol	129	104	233
Cyflogedig	20	37	57
Ddim mewn Gwaith, Addysg na Hyfforddiant	52	93	145
Cyflogedig mewn Hyfforddiant Seiliedig ar Waith	9	24	33
Hyfforddiant Seiliedig ar Waith ond Heb Gyflog	84	93	177
Dim Ymateb i'r Arolwg	23	34	57
Wedi Symud i Ffwrdd	9	12	21
Cyfansymiau	**853**	**947**	**1800**

(Ffigurau wedi eu talgrynnu i'r ganran agosaf)

- Dewisodd 74% o ddisgyblion Blwyddyn 11 Castell-nedd a Phort Talbot barhau â'u haddysg, sydd i fyny 2% ar y llynedd. Dewisodd 68% o fechgyn ifanc addysg amser llawn, o'i gymharu â 76% o ferched ifanc, sy'n wahaniaeth arwyddocaol. Mae'r ffigurau hyn yr un â rhai llynedd.

- Mae Colegau yng Nghastell-nedd Port Talbot yn darparu canran uchel o'r addysg ôl-16. Aeth 61% o ymadawyr ysgol ymlaen i golegau i barhau eu haddysg o'i gymharu â 13% a ddewisodd y chweched dosbarth mewn ysgolion.

- Aeth 12% o ddisgyblion am hyfforddiant seiliedig ar waith, cynnydd o 2% ar y llynedd. Dewisodd 13% o fechgyn ifanc y llwybr hwn ac aeth 11 o ferched ifanc am hyfforddiant.

- Cafodd 3% o ymadawyr ysgol waith cyflogedig.

- Gwyddys nad oedd 6% o bobl ifanc mewn gwaith cyflogedig, hyfforddiant nac addysg, sydd i lawr ar y llynedd.

Pupil Destinations 2005

Destinations of Year 11 Pupils 2005
Pembrokeshire

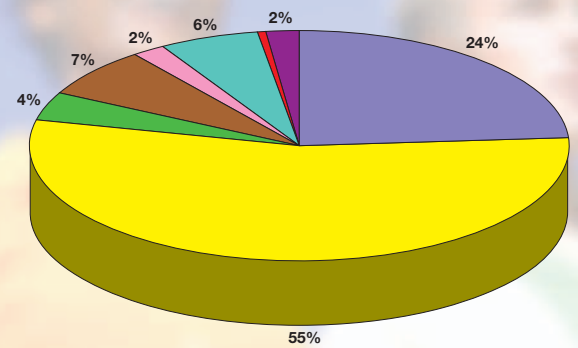

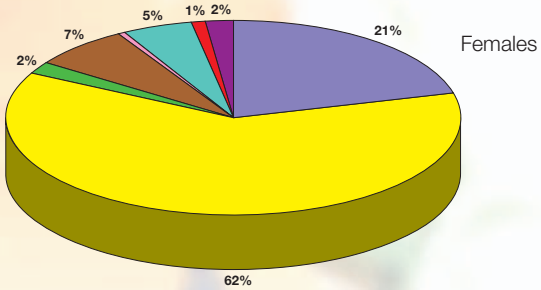

Females

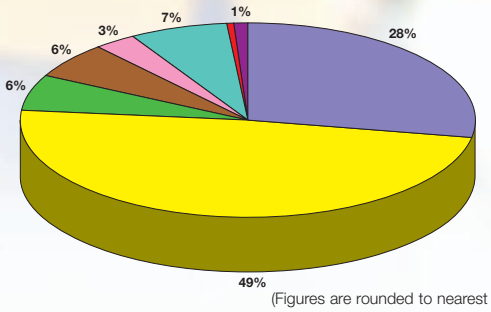

Males

(Figures are rounded to nearest percent)

- Continued Full Time Education - College
- Continued Full Time Education - School
- Employed
- Not in Employment, Education or Training
- Work Based Training Employed
- Work Based Training Non Employed
- No Response
- Moved Away

	Female	Male	Total
Continued Full Time Education - College	152	208	360
Continued Full Time Education - School	448	366	814
Employed	18	45	63
Not in Employment, Education or Training	49	49	98
Work Based Training Employed	2	23	25
Work Based Training Non Employed	37	52	89
No Response to Survey	4	2	6
Moved Away	15	9	24
Totals	**725**	**754**	**1479**

- 79% of Year 11 pupils in Pembrokeshire chose to continue their education, compared to 80% in the previous year.
- 83% of young women chose to stay on in education, compared to 76% of young men.
- Schools in Pembrokeshire provide a high proportion of the post 16- education. 55% went to sixth forms and 24% chose further education.
- 8% of leavers entered work based training, which is the same figure as last year. 6% of young women and 10% of young men entered training.
- 4% of school leavers found employment. 6% of young men were employed and 2% of young women.
- 6% of school leavers were known not to be in education, training or employment. This is up by 1% on the previous year.

Gyrfa Cymru
Careers Wales

Cyrchfannau Disgyblion Blwyddyn 11, 2005
Sir Benfro

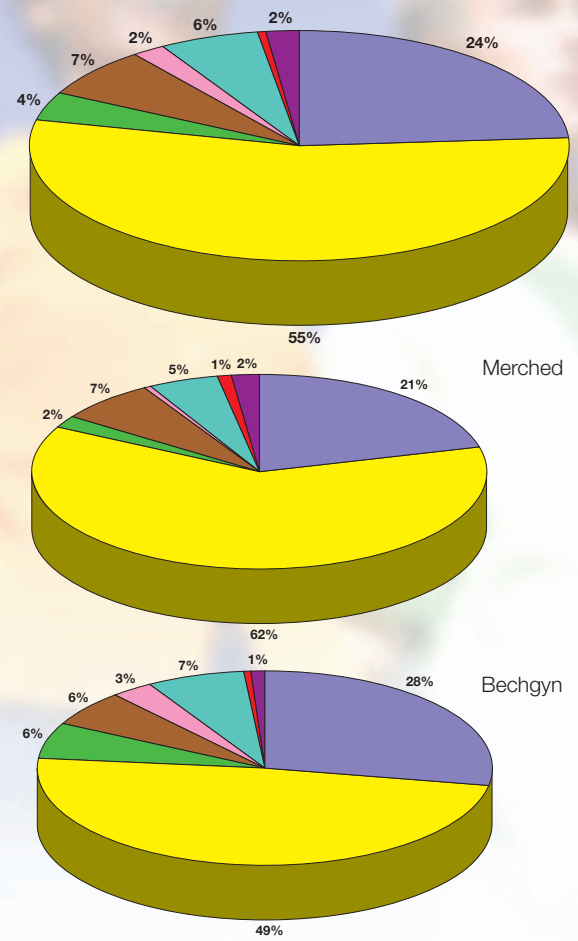

(Ffigurau wedi eu talgrynnu i'r ganran agosaf)

- Addysg Barhaus Amser Llawn - Coleg
- Addysg Barhaus Amser Llawn - Ysgol
- Cyflogedig
- Ddim mewn Gwaith, Addysg na Hyfforddiant
- Cyflogedig mewn Hyfforddiant Seiliedig ar Waith
- Hyfforddiant Seiliedig ar Waith ond Heb Gyflog
- Dim Ymateb i'r Arolwg
- Wedi Symud i Ffwrdd

	Merched	Bechgyn	Cyfanswm
Addysg Barhaus Amser Llawn - Coleg	152	208	360
Addysg Barhaus Amser Llawn - Ysgol	448	366	814
Cyflogedig	18	45	63
Ddim mewn Gwaith, Addysg na Hyfforddiant	49	49	98
Cyflogedig mewn Hyfforddiant Seiliedig ar Waith	2	23	25
Hyfforddiant Seiliedig ar Waith ond Heb Gyflog	37	52	89
Dim Ymateb i'r Arolwg	4	2	6
Wedi Symud i Ffwrdd	15	9	24
Cyfansymiau	**725**	**754**	**1479**

- Dewisodd 79% o ddisgyblion Blwyddyn 11 barhau â'u haddysg, o'i gymharu â 80% yn y flwyddyn flaenorol.
- Dewisodd 83% o ferched ifanc barhau â'u haddysg, o'i gymharu â 76% o fechgyn ifanc.
- Mae ysgolion yn Sir Benfro yn darparu canran uchel o addysg ôl-16. Aeth 55% i ddosbarthiadau chwech a dewisodd 24% addysg bellach.
- Aeth 8% o ymadawyr am hyfforddiant seiliedig ar waith, sef yr un ffigur â'r flwyddyn flaenorol. Aeth 6% o ferched ifanc a 10% o fechgyn ifanc am hyfforddiant.
- Cafodd 4% o ymadawyr ysgol waith cyflogedig. Cyflogwyd 6% o fechgyn ifanc a 2% o ferched ifanc.
- Gwyddys nad oedd 6% o ymadawyr ysgol mewn addysg, hyfforddiant na chyflogaeth. Mae hyn i fyny 1% ar y llynedd.

Destinations of Year 12 Pupils in Secondary Schools in West Wales 2005

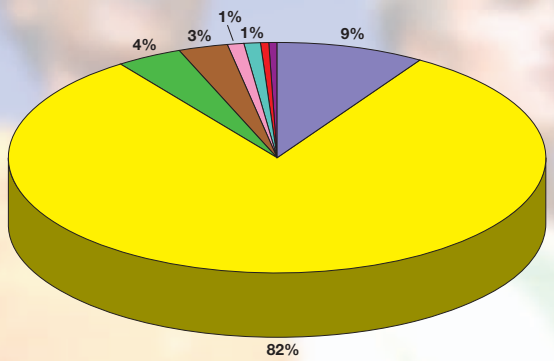

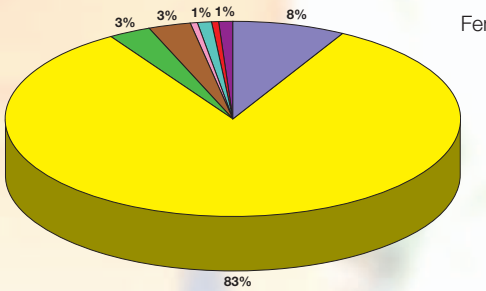

Females

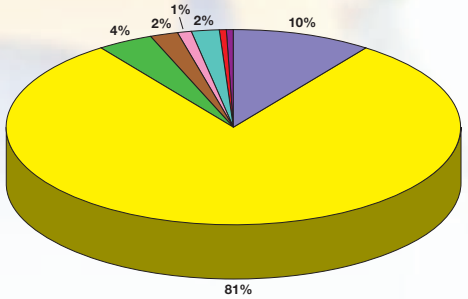

Males

- Continued Full Time Education - College
- Continued Full Time Education - School
- Employed
- Not in Employment, Education or Training
- Work Based Training Employed
- Work Based Training Non Employed
- No Response
- Moved Away

(Figures are rounded to nearest percent)

	Female	Male	Total
Continued Full Time Education - College	136	129	265
Continued Full Time Education - School	1128	1414	2542
Employed	56	57	113
Not in Employment, Education or Training	35	45	80
Work Based Training Employed	21	6	27
Work Based Training Non Employed	28	18	46
No Response to Survey	5	10	15
Moved Away	4	11	15
Totals	**1413**	**1690**	**3103**

- 91% of Year 12 school pupils continued in full time education, a similar figure to 2004.
- The majority, 82% stayed in school. A higher percentage of young women stayed at school, 83%, than young men, for whom the figure is 81%. 8% of young women went to college, compared to 10% of young men.
- 2% entered work based training and 4% found employment outside a training scheme. These figures are similar to last year.
- 3% of Year 12 pupils were not in training, employment or education at the time of the survey.

Cyrchfannau Disgyblion Blwyddyn 12 Ysgolion Uwchradd Gorllewin Cymru 2005

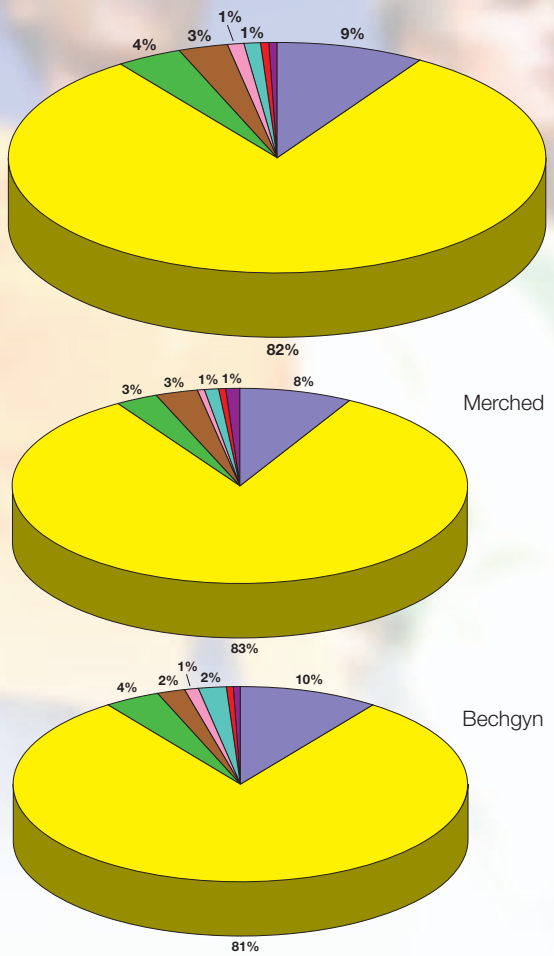

(Ffigurau wedi eu talgrynnu i'r ganran agosaf)

- Addysg Barhaus Amser Llawn - Coleg
- Addysg Barhaus Amser Llawn - Ysgol
- Cyflogedig
- Ddim mewn Gwaith, Addysg na Hyfforddiant
- Cyflogedig mewn Hyfforddiant Seiliedig ar Waith
- Hyfforddiant Seiliedig ar Waith ond Heb Gyflog
- Dim Ymateb i'r Arolwg
- Wedi Symud i Ffwrdd

	Merched	Bechgyn	Cyfanswm
Addysg Barhaus Amser Llawn - Coleg	136	129	265
Addysg Barhaus Amser Llawn - Ysgol	1128	1414	2542
Cyflogedig	56	57	113
Ddim mewn Gwaith, Addysg na Hyfforddiant	35	45	80
Cyflogedig mewn Hyfforddiant Seiliedig ar Waith	21	6	27
Hyfforddiant Seiliedig ar Waith ond Heb Gyflog	28	18	46
Dim Ymateb i'r Arolwg	5	10	15
Wedi Symud i Ffwrdd	4	11	15
Cyfansymiau	**1413**	**1690**	**3103**

- Parhaodd 91% o ddisgyblion ysgol Blwyddyn 12 mewn addysg amser llawn, ffigur tebyg i 2004.
- Arhosodd y mwyafrif, 82% yn yr ysgol. Arhosodd canran uwch o ferched ifanc yn yr ysgol, 83%, o'i gymharu â bechgyn ifanc, â ffigur o 81%. Aeth 8% o ferched ifanc i'r Coleg o'i gymharu â 10% o fechgyn ifanc.
- Aeth 2% am hyfforddiant seiliedig ar waith a chafodd 4% waith cyflogedig y tu allan i gynllun hyfforddi. Mae'r ffigurau hyn yn debyg i rai'r llynedd.
- Adeg yr arolwg nid oedd 3% o ddisgyblion Blwyddyn 12 mewn hyfforddiant, gwaith cyflogedig nac addysg.

Destinations of Year 13 Pupils in Secondary Schools in West Wales 2005

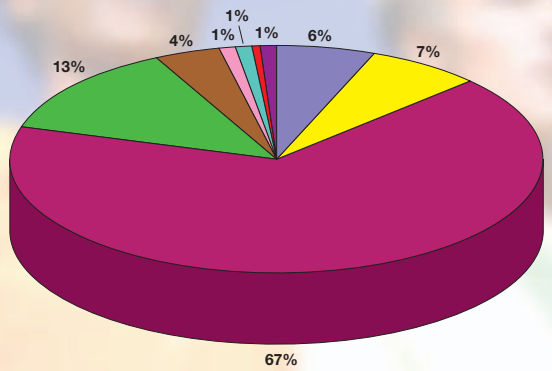

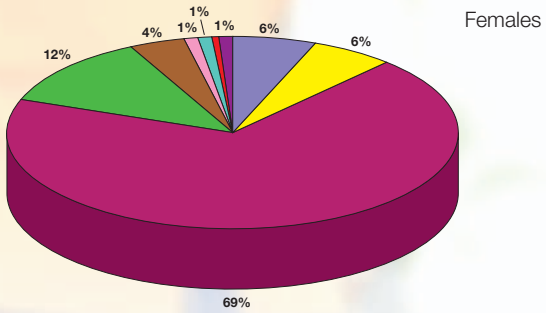

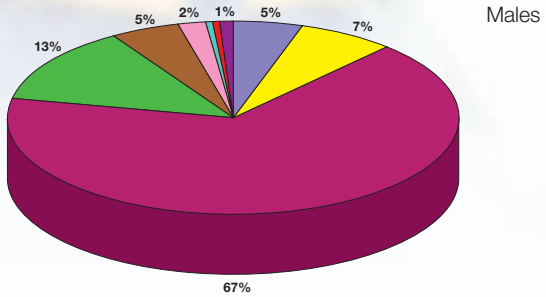

(Figures are rounded to nearest percent)

- Continued in Full Time Education College
- Continued in Full Time Education School
- Higher Education
- Employed
- Not in Employment, Education or Training
- Work Based Training Employed
- Work Based Training Non Employed
- No Response
- Moved Away

	Benyw	Gwryw	Cyfanswm
Continued in Full Time Education - College	79	55	134
Continued in Full Time Education - School	84	76	160
Higher Education	900	712	1612
Employed	163	143	306
Not in Employment, Education or Training	48	53	101
Work Based Training Employed	9	18	27
Work Based Training Non Employed	8	4	12
No Response to Survey	5	3	8
Moved Away	11	9	20
Totals	**1307**	**1073**	**2380**

- 67% of year 13 pupils chose to enter higher education, which is a decrease of 2% on last year.
- 13% of pupils continued their education in school or a further education college.
- 69% of young women entered Higher Education and 67% of males chose HE.
- 13% were employed and 2% entered work- based training. These figures are similar to last year.
- 4% were not in employment, education or training.

Cyrchfannau Disgyblion Blwyddyn 13 Ysgolion Uwchradd Gorllewin Cymru, 2005

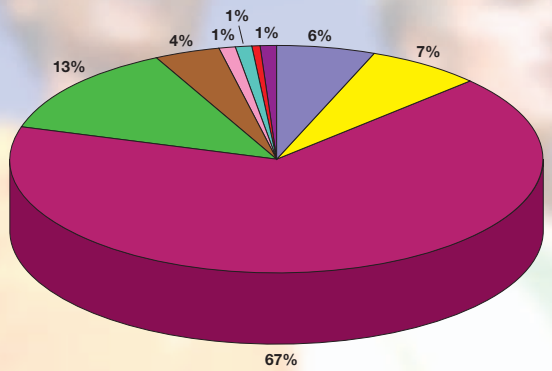

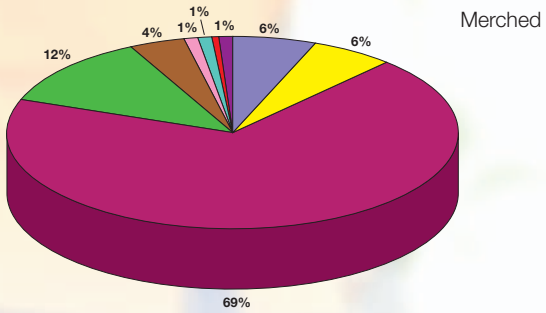

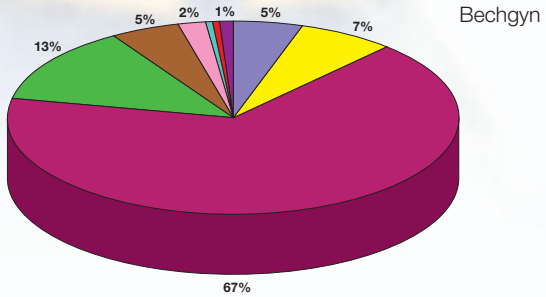

(Ffigurau wedi eu talgrynnu i'r ganran agosaf)

- Parhau mewn Addysg Amser Llawn – Coleg
- Parhau mewn Addysg Amser Llawn - Ysgol
- Addysg Uwch
- Gwaith Cyflogedig
- Ddim mewn Gwaith Cyflogedig, Addysg na Hyfforddiant
- Cyflogedig mewn Hyfforddiant seiliedig ar waith
- Mewn Hyfforddiant yn y Gweithle ond Heb Gyflog
- Dim Ymateb i'r Arolwg
- Wedi Symud i Ffwrdd

	Merched	Bechgyn	Cyfanswm
Parhau mewn Addysg Amser Llawn - Coleg	79	55	134
Parhau mewn Addysg Amser Llawn - Ysgol	84	76	160
Addysg Uwch	900	712	1612
Gwaith Cyflogedig	163	143	306
Ddim mewn Gwaith Cyflogedig, Addysg na Hyfforddiant	48	53	101
Cyflogedig mewn Hyfforddiant seiliedig ar waith	9	18	27
Mewn Hyfforddiant yn y Gweithle ond Heb Gyflog	8	4	12
Dim Ymateb i'r Arolwg	5	3	8
Wedi Symud i Ffwrdd	11	9	20
Cyfansymiau	**1307**	**1073**	**2380**

- Dewisodd 67% o ddisgyblion blwyddyn 13 ddilyn addysg uwch, sydd i lawr 2% ar y llynedd.
- Parhaodd 13% o ddisgyblion eu haddysg yn yr ysgol neu mewn coleg addysg bellach.
- Aeth 69% o ferched ifanc i Addysg Uwch a dewisodd 67% o fechgyn Addysg Uwch.
- Cyflogwyd 13% ac aeth 2% am hyfforddiant seiliedig ar waith. Mae'r ffigurau hyn yn debyg i rai y llynedd.
- Nid oedd 4% mewn gwaith cyflogedig, addysg na hyfforddiant.